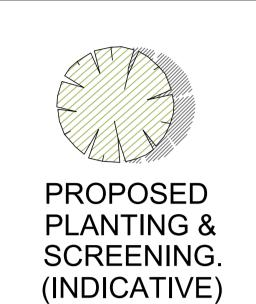
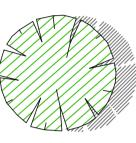


INDICATIVE SITE PLAN PROPOSAL. TO BE READ IN CONJUNCTION WITH WITH LANDSCAPE AND VISUAL APPRAISAL



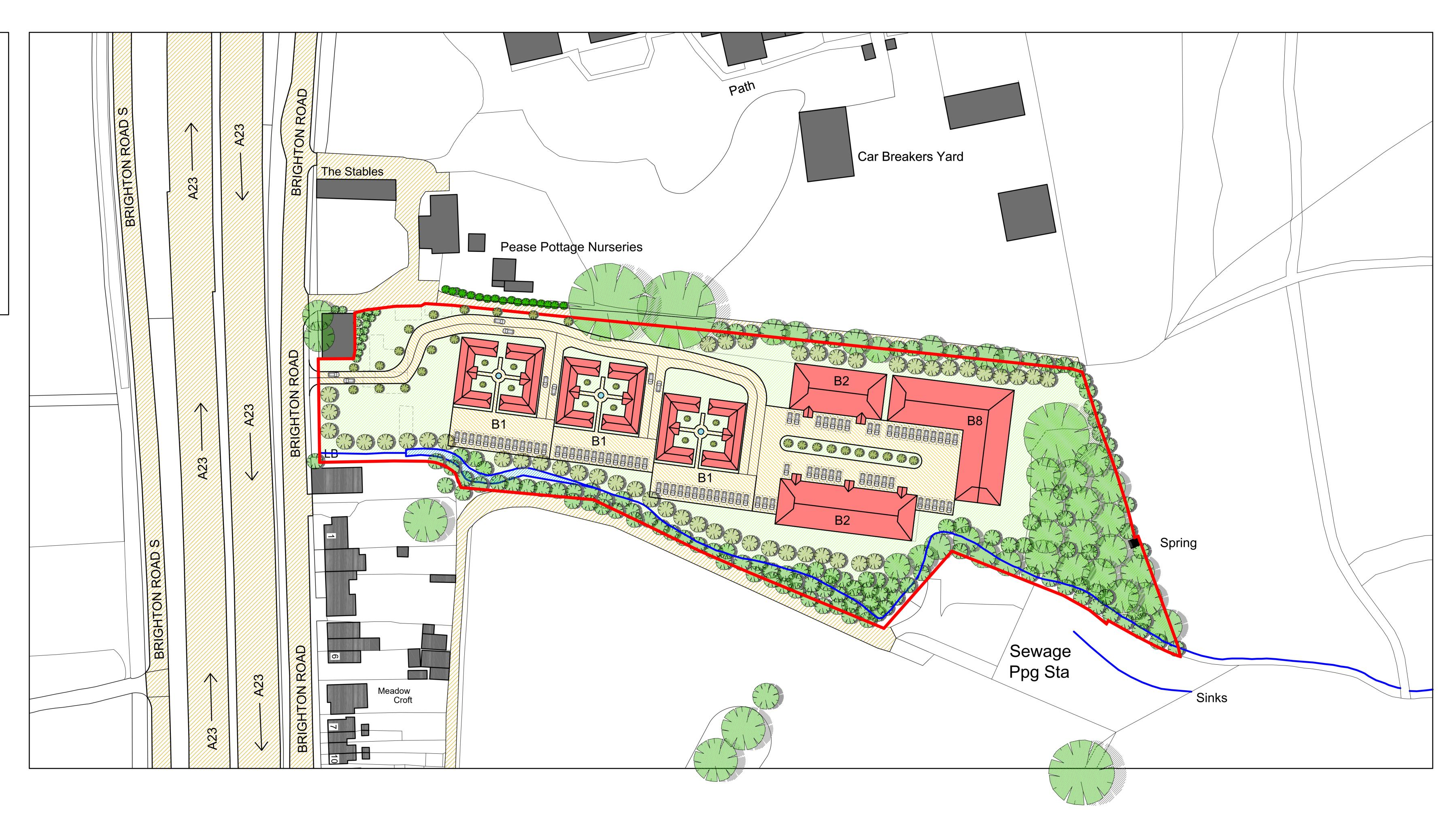


EXISTING
PLANTING &
SCREENING.
(INDICATIVE)

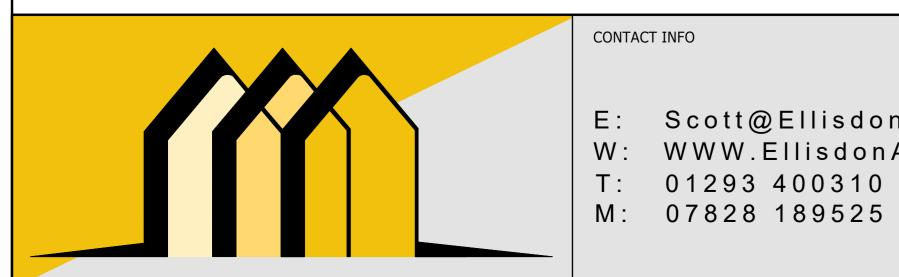
CLASS B1 = 12000 SQUARE FEET

CLASS B2 = 12500 SQUARE FEET

CLASS B8 = 10200 SQUARE FEET



Ordnance Survey, (c) Crown Copyright 2020. All rights reserved. Licence number 100022432



E: Scott@EllisdonArchitecturalAssociates.co.uk W: WWW.EllisdonArchitecturalAssociates.co.uk T: 01293 400310

SCALE BARS

1:500 ° 10 20 30 40 50m 60m 70m 80m 90m 100m

| REVISION | DESCRIPTION | STATUS: |
|----------|-------------|----------|
| 0 | FIRST ISSUE | |
| А | | ъ. |
| | | PL |
| | | STRICTLY |
| | | |

PLANNING
RICTLY NOT FOR CONSTRUCTION

DRG. NO:
DRG. TITLE:
DRG. NO:
DATE:

| | CLIENT: | | SITE ADDRESS: |
|--|-------------|----------------|--|
| | JOB REF: | 298 | PEASE POTTAGE NURSERIE BRIGHTON ROAD PEASE POTTAGE |
| | DRG. NO: | 02 | |
| | DRG. TITLE: | PROPOSED PLANS | |
| | DATE: | JULY 2020 | |
| | SCALE: | 1:500@A0 | |